HAMILTON POLICE SERVICE

2023 BUDGET



Together. Stronger. Safer.

ANNUAL BUDGET PROCESS



HAMILTON POLICE SERVICE BOARD BUDGET SUBCOMMITTEE





PUBLIC SESSION

HAMILTON POLICE SERVICE BOARD



PUBLIC SESSION

HAMILTON CITY COUNCIL

*Prior year line by line budgets are available at www.hamiltonpolice.on.ca

2023-2026 STRATEGIC DIRECTIONS



Community Safety



Collaborative Engagement



Culture and Capacity



Core Assets



Trusting Change



POLICING OUR COMMUNITY



Authorized Strength

331



Population **583**,**963**



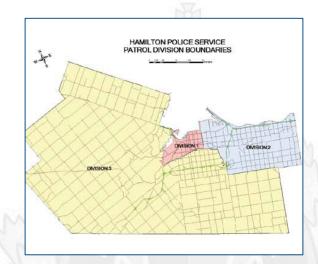
Youth 105,755



Households **211**,**595**



Area 112,710 1,113 hectares km²



BUDGET REQUEST



Hamilton Police Service Budget Request



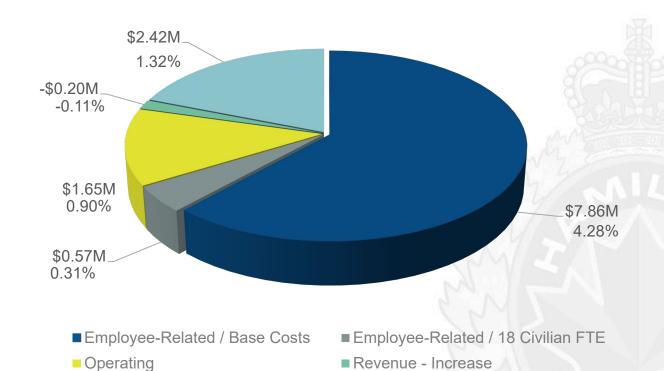
Capital 1.32%

6.71%

2023 BUDGET PRESSURES

■ Capital - Increase





2023 EMPLOYEE RELATED PRESSURES



Category	Increase	%
Salary/Wages/Court & Overtime — Collective Agreements, Merit, Performance Pay etc.	\$3.17M	1.72%
Benefits – OMERS, Gov't, Employer Benefits etc.	\$1.95M	1.05%
Annualization of 2022 FTEs — Sworn (10-year Human Capital, Salary + Benefits)	\$0.99M	0.54%
New 2023 FTEs — Sworn (10-year Human Capital & Backfills, Salary + Benefits)	\$0.72M	0.40%
Front-Line Premium	\$0.41M	0.23%
WSIB - Budget Recovery (Allocation from City)	\$0.62M	0.34%
Total Employee Related / Base Cost	\$7.86M	4.28%
New 2023 FTEs — Civilian (Salary + Benefits)	\$0.57M	0.31%
Total Employee Related Cost (Incremental Increase)	\$8.43M	4.59%

^{*}Anomalies due to rounding

► 2023 COMBINED BUDGET



2023 Combined Budget % (before reduction)	\$195.85M	6.71%
Less: Potential items funded by the City of Hamilton		
➤ Parking lot replacement – Station 10	\$(0.85)M	
➤ Roof replacement – Station 20	\$(0.68)M	
➤ Generator/Diesel Tank – Station 30	\$(0.32)M	
➤ Marine Vessel Engine Replacement	\$(0.20)M	
➤ Court Security/Prisoner Vehicle	\$(0.16)M	
Pedestrian Pavers – Station 20	\$(0.05)M	
Total	\$(2.26)M	(1.23)%
2023 Combined Budget	\$193.59M	5.48%

BUDGET PRESSURES



Maintaining Adequate Service Delivery



Increasing Workload Demands



Increasing Complexity of Policing



Severity of Crime



Supporting Frontline Operations

Maintaining Adequate Service Delivery



CALLS AND EVENTS





Total Calls Received

419,690



11.7%



226,918

911 Calls Received

14.6% INCREASE OVER 5 YEARS



192,772 Non Emergency Calls Received





Dispatched for Service

100,579



MOST FREQUENT CALL TYPES





Partner/Family Suspicious Violence



Activity



Trespassing



Ambulance **Assist**



Motor Vehicle Collisions



Person In Crisis



Road Safety



Enters

Break &

RESPONSE TIMES



Priority

0

HIGHEST PRIORITY

Immediate Response Required Priority

1

IN PROGRESS EVENTS

- Domestic
- Suicide / Person in Crisis
- Disturbance on Premise

Priority

2

JUST OCCURED EVENTS

- Suspicious Activity
- Driving Complaints
- Disturbance on Premise

Priority

3

REPORT EVENTS

- Trespassing
- Residence / Compassion
- Disorderly

Priority

4

REPORT EVENTS

- Noise Complaints
- Break and Enter Report
- Neighbour Trouble

Dispatch Time:



Target: 30 sec



Target: 3 min



Target: 15 min



Target: 60 min



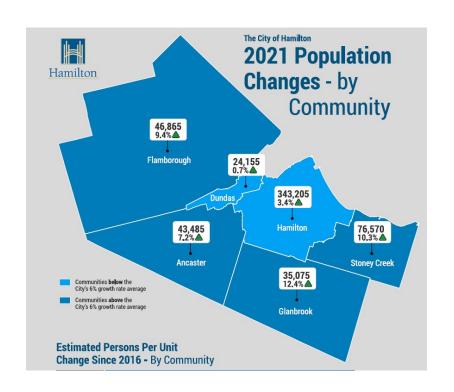
Target: 180 min

Increasing Workload Demands



WORKLOAD STUDY - COMMUNITY





- Hamilton has had a 6% growth in population and in 2021 reported a total population of 583,963
- The population is expected to grow between 11-12% in the next decade and 26-27% in the next 20 years
- 2020 6th highest violent crime severity index & 5th in 2021

CALL VOLUME

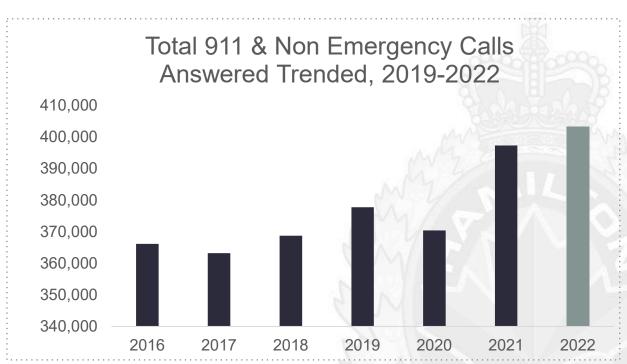




7.5%

INCREASE IN CALLS ANSWERED THROUGH THE PUBLIC SAFETY ANSWERING POINT (PSAP)

PSAP FACING PRESSURE TO KEEP PACE WITH THE INCREASED CALL VOLUME



STAFFING & FINANCIAL IMPACTS





Increasing Complexity of Policing



A YEAR IN NUMBERS



Homicides

5

VICTIMS



Shootings

45

17

OCCURRENCES.

VICTIMS



13% INCREASE FROM 2021 YTD

Crime Guns Seized

290



MVC Fatalities

24

VICTIMS



50% INCREASE FROM 2021

COST OF A FATAL MVC





Locke Street Fatality

On May 5, 2022, a 49-year-old female operating a DARTS bus stopped to pick up a passenger on Main St West near Locke Street, when a female driving a Honda Civic struck and killed her. The following is a breakdown of the Police resources and economic impact of a motor vehicle fatality.



632
Total Investigative Hours



\$31,208*Total Cost

*Although multiple ranks are involved in the investigation, costs are calculated based on a 1st Class Constable.

Involved

39

MEMBERS

- Patrol
- Duty Officer
- Traffic Safety Unit
- Media
- CID

- Collision Recon
- Mechanics
- Forensics
- ACTION

COST OF HOMECOMING





McMaster Student Celebration

Unsanctioned and illegal street parties are a spreading epidemic affecting universities across Canada, including Hamilton. On October 1, 2022, emergency service providers, McMaster University, and numerous City resources worked together to provide community and public safety. These events unnecessarily drew on all emergency services and City of Hamilton resources.



2034
Total Operational Hours



\$134,904Total Cost

207
MEMBERS

- Patrol
- Incident Commander
- Operational Command
- ISD Members
- POL
- HFAT

- Forensics
- ACTION
- Crime Managers
- Mounted Patrol
- Special Constables
- Drone Operators



Partnerships: City of Hamilton, Hamilton Municipal Law Enforcement, Hamilton Fire, Hamilton Paramedics, McMaster University

TECHNOLOGY





Digital Evidence Management Software (DEMS)

to maintain digital evidence in an organized, searchable and secure format.



NG911 (Next Generation 911)



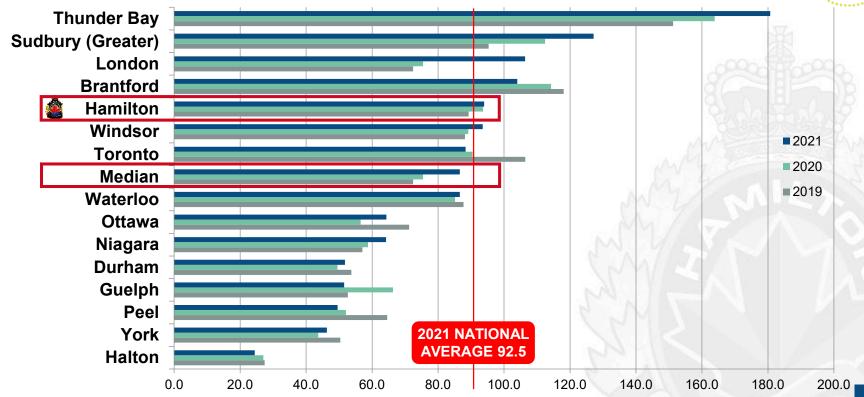
E-notes, e-tickets, Public Safety Broadband Network, in-car cameras

Severity of Crime



VIOLENT CRIME SEVERITY INDEX 2021



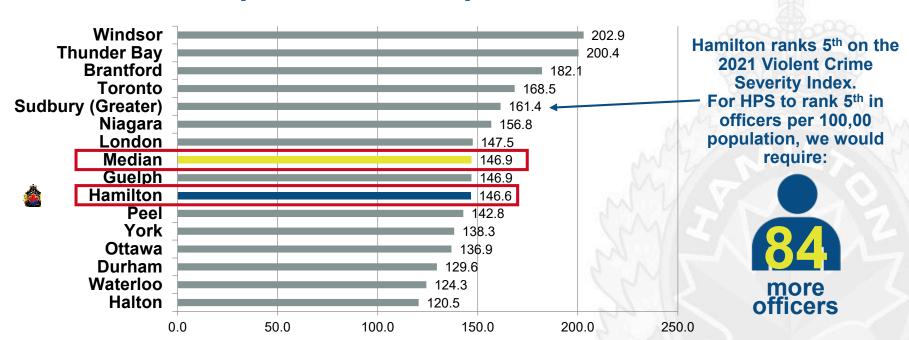


Source: MBNC (Municipal Benchmarking Network Canada) Table PLCE170 & Stats Canada 35-10-0188-01

BENCHMARKING



Officers per 100,000 Population

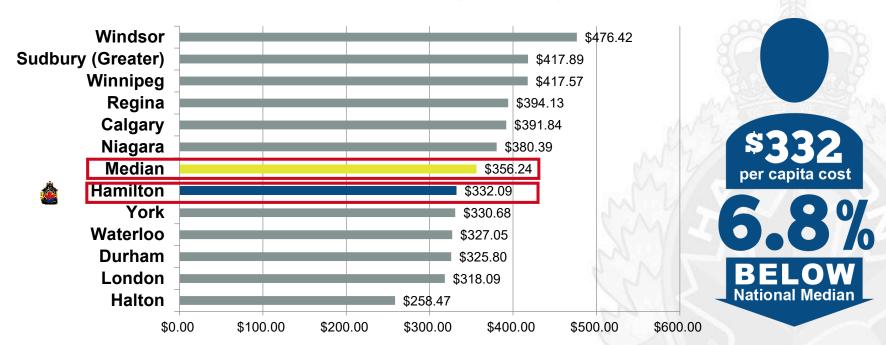


Source: MBNC (Municipal Benchmarking Network Canada) Table PLCE170 & Stats Canada 35-10-0077-01

BENCHMARKING



Cost of Police Service per Capita



Source: MBNC (Municipal Benchmarking Network Canada) Table PLCE227

Supporting Frontline Operations



HUMAN CAPITAL (CIVILIAN)



Members Required in 2023:

COMMUNICATIONS



FULL-TIME MEMBERS

SPECIAL FORENSIC ASSISTANTS



FULL-TIME MEMBERS

INFORMATION TECHNOLOGY



FULL TIME MEMBERS

FINANCIAL COORDINATOR



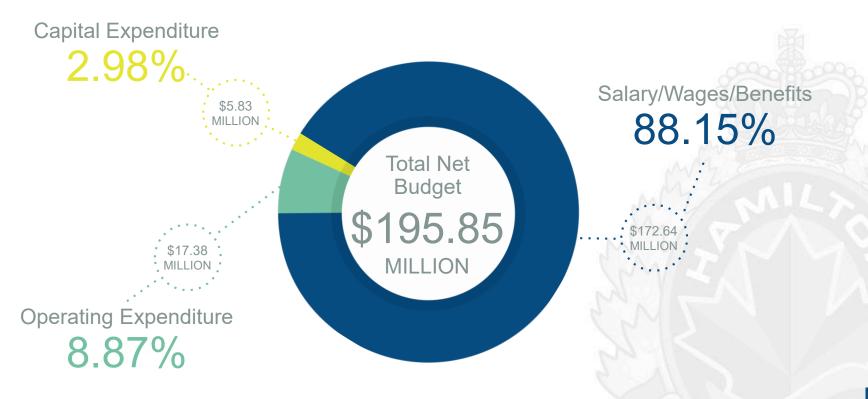
PART-TIME MEMBER RECRUITMENT OUTREACH SPECIALIST



PART-TIME MEMBER



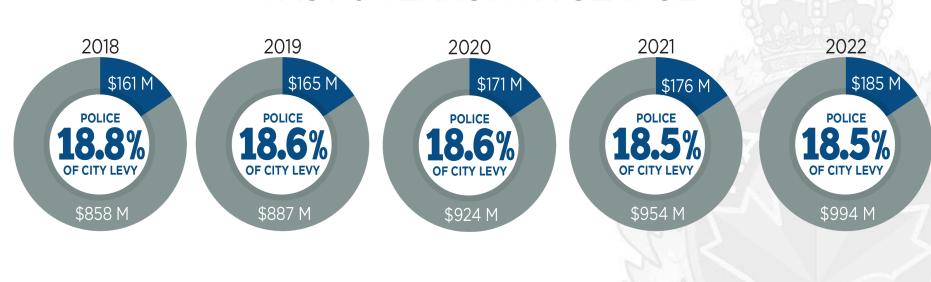
2023 BUDGET



^{*}Anomalies due to rounding

HPS BUDGET AS % OF TOTAL COH LEVY





POLICE PERCENTAGE

CITY OF HAMILTON LEVY

RECOMMENDATION

Hamilton City Council approve the 2023 Budget of

6.71%

*Should the City fund the capital items in the 2023 budget, there will be a reduction of 1.23% to the 2023 budget to **5.48%**.

*If the Board considers a 1% assessment growth projection as provided by the City of Hamilton, the 2023 budget would be further reduced to **4.48%**.