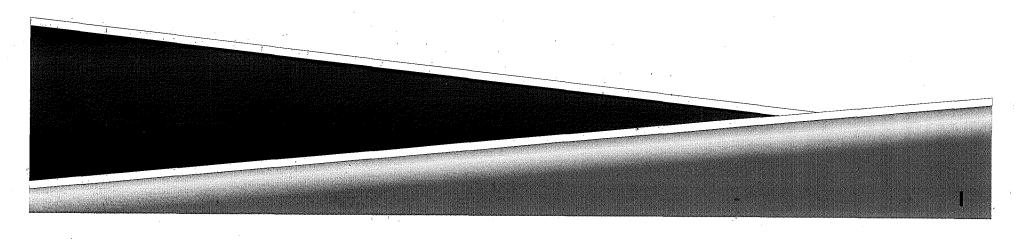


# 2016 OPERATING BUDGET REQUEST





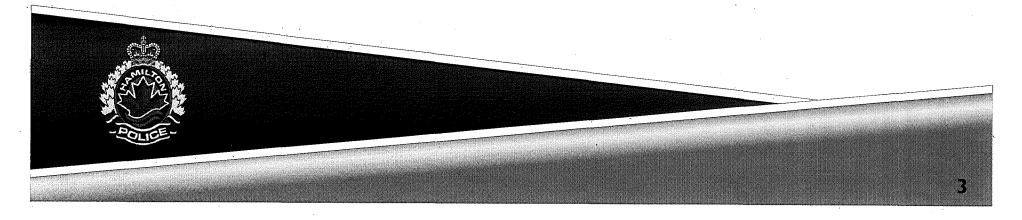
THANK YOU TO THE WOMEN & MEN OF THE HAMILTON POLICE SERVICE FOR THEIR DEDICATION, PROFESSIONALISM AND THE DELIVERY OF SERVICE TO OUR COMMUNITY.

PUBLIC SAFETY IS OUR PRODUCT AND OUR CIVILIAN & SWORN MEMBERS DEDICATE THEIR PROFESSIONAL LIVES TO THE SAFETY OF OUR CITIZENS.

THANKS TO OUR COMMUNITY PARTNERS AND OUR CITIZENS FOR THEIR SUPPORT.

The Hamilton Police Service recommends that:

The Police Services Board approve the 2016 Operating Budget Request of 2.79 %



## STAFFING 7.5 FTE's

Community Mobilization Branch:

3 Sworn: Supt, S/Sgt & Sgt (PSB 15-122 October 22, 2015)

Crimes Against Seniors Unit

I Sworn: Detective Constable (PSB 15-121 October 22, 2015)

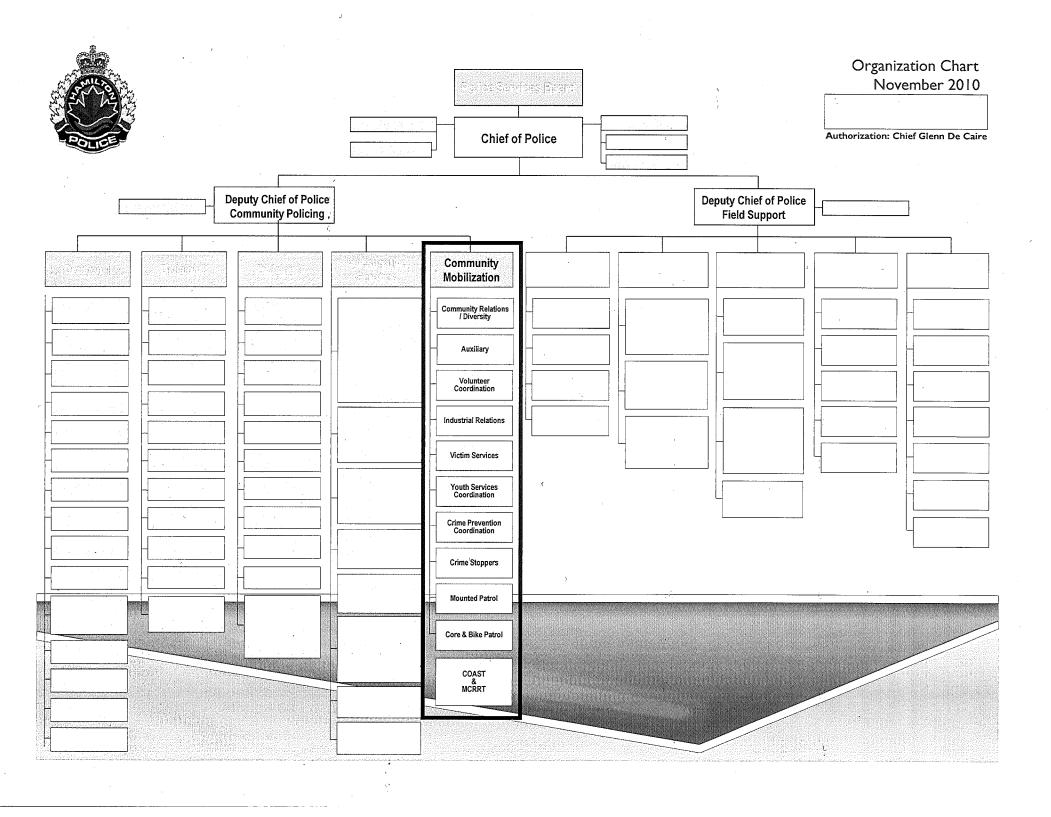
Victim Services Branch

1 Civilian (8E) (Business Case – Command)

❖ HR – Member Wellness Unit

2.5 Civilian Positions (PSB 15-142 November 19, 2015)





#### POLICE SERVICES ACT MANDATE

- Providing adequate & effective police services:
  - Crime Prevention
  - ▶ Law Enforcement
  - Assistance to victims of crime
  - Public Order Maintenance
  - **▶** Emergency Response
- Providing necessary infrastructure and administration in support of policing



#### **\*LEGISLATIVE CHANGES**

- ► Court decisions resulted in heavier workloads by more administration; however Courts are not required to weigh the costs and benefits of their decisions or to factor in impacts on police priorities.
- ▶ Changes in police procedures and mandated training.

#### **\*CHANGING DEMOGRAPHICS**

- ▶ Aging population falling crime rates, increase in other types of harms that are largely unreported e.g. elder abuse; and fear of crime among older people may manifest in more calls for police service.
- Increasing diverse population that espouse varying social norms and often requires communication in multiple languages.



#### **\*CHANGING NATURE OF CRIME**

- ► Enabled by information technology and globalization, crime itself is changing.
- ► Crime is becoming more complex, multi-jurisdictional and potentially more harmful.
- ► Cyber-bullying, child pornography and sexual offences against children have increased whereas most other types of criminal incidents including property crimes and homicide have fallen.
- ▶ Cybercrime, while difficult to report on, is on the rise in Canada.
- ▶ New crimes and threats facilitated by rapid growth in connectivity, new technologies and increasing flows of people, capital and goods add to breadth of existing harms (e.g. interpersonal violence)



# **\*GROWING SOCIO-ECONOMIC**CONCERNS

- ▶ Relationship between the public and police becomes more complex as digital technology is entrenched in society.
- ▶ I in 10 in Canada had mental or substance abuse problems in 2012, I in 5 in the General Population
- ▶ Increase in calls regarding vulnerable populations homeless, people in crisis, etc.
- ▶ Rising policing costs in line with increases in public health expenditures.
- ▶ Although total police costs have increased, the share paid by each level of government has remained steady.
- Over the past 10 years, HPS budget as a % of City Levy has been consistently around 19%.

#### **\*HAMILTON'S ECONOMY IS GROWING**

- ▶ Infrastructure investments continue at record pace
- ► Fastest growing economy in Ontario at 2.5% in 2013
- ► The best place in Ontario to invest over the next 5 years

#### **\*LABOUR MARKET**

- ► Employment growth expected to accelerate further to 1.5% in 2015 and 1.4% in 2016
- ▶ Unemployment rate was to decline to 6.2% in 2014 and 6% in the next 2 years

#### **\*HOUSING DEMANDS / AVERAGE PRICE**

 Higher housing demands led to continuing increase average house price

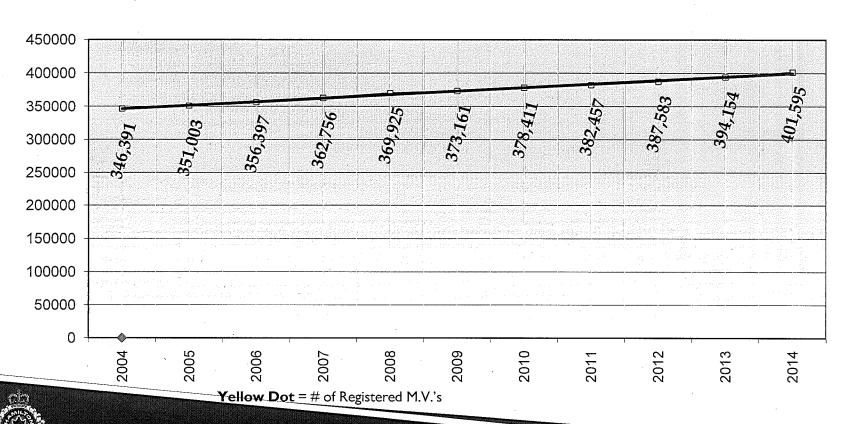


ECONOMIC INDICATORS											
ACTIVITY	2010	2011	2012	2013	2014						
Building Permits	\$1,096,000,000	\$731,000,000	\$1,500,000,000	\$1,022,000,000	\$1,143,000,000						
Canadian Bond Rating	, AA	AA	AA	· AA	AA						
Housing Starts	2,282	1,645	2,209	1,746	2,136						
Housing Completions	1,902	1,715	2,313	i, i, 1,718	1,737						
Unemployment Rate	7.8%	6.3%	6.6%	6.5%	5.8%						



## Number of Registered M.V.'s (Passenger, M/C, Moped, Commercial, Bus & Trailer)

#### in Hamilton for the stated Years (M.T.O..)



## **FOUNDATION FOR SUCCESS**

#### **\*RELENTLESS PURSUIT OF OFFENDERS**

- ▶ Crime Analysis & Crime Mapping
- ▶ Offender Management
- ▶ Bail Compliance Checks
- ► Fugitive Apprehension
- ▶ P.O.P. Projects
- ► Law Enforcement Initiatives
- ▶ S.T.O.P. Checks
- ▶ Drug Sweeps



## FOUNDATION FOR SUCCESS

# **\* COMMUNITY & CROSS-JURISDICTIONAL COLLABORATION**

- ▶ Business Planning
- ▶ Internal and External Committees
- ► A.C.T.I.O.N. Strategy
- ► Social Navigator Program
- ► COAST & Mobile Crisis Rapid Response Team
- ▶ Multi-Agency Training
- ▶ Victim Services
- ► Crime Prevention Strategy
- ▶ Traffic Enforcement
- ▶ Social Media
- Firearm Amnesty Program





## FOUNDATION FOR SUCCESS

#### **\* COST REDUCTION & EFFICIENCY MEASURES**

- ► Program Evaluation and Restructuring
- ► Case Preparation Unit
- ► Attendance Management System
- ▶ Process Integration
- ► Property Management
- Niche Upgrade
- ► CAD Upgrade
- ▶ Development Charges Committee
- ► Shared Resources Strategies
- Grant Applications
- ► Forensics / ISD Building Capital Plan
- ▶ Division 4 Capital Plan





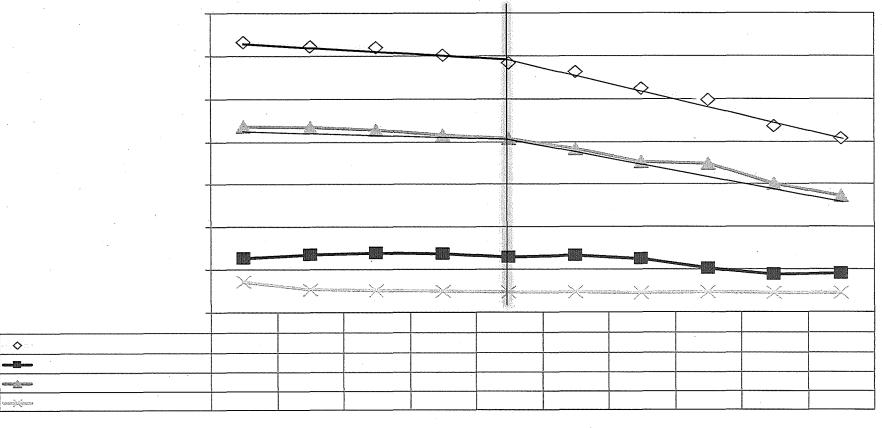
## PERFORMANCE HIGHLIGHTS

- **\* CRIME REDUCTION**
- **\* MAJOR CASE IMPACTS**
- **\*INCREASED SERVICE DEMANDS**
- **\*INCREASED REPORTING**
- **\*INCREASED ENFORCEMENT**
- **\* EVIDENCE-BASED DEPLOYMENT RESULTS**
- **\*INCREASED VISIBILITY**



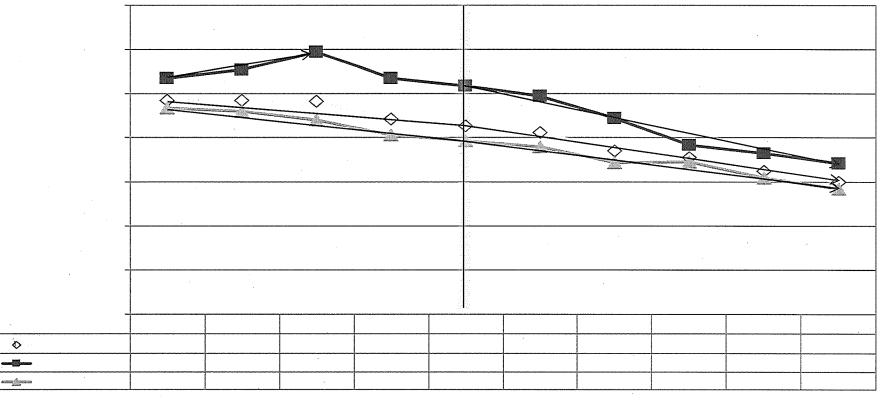


(Statistics Canada Crime Rates)



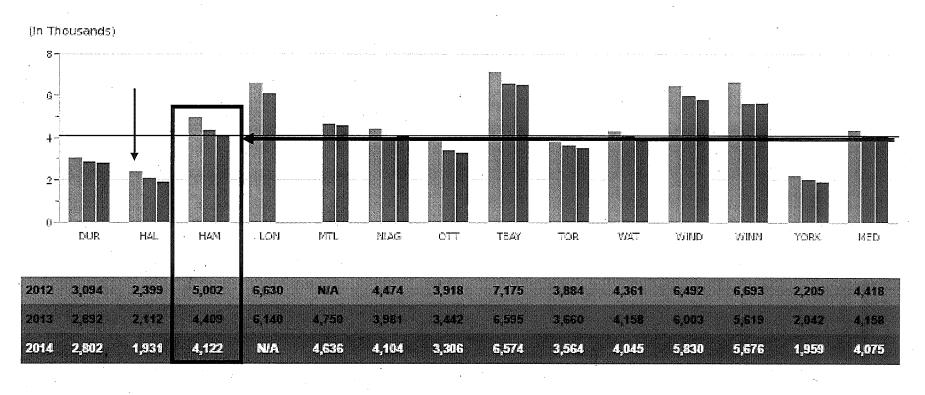
Source: Statistics Canada CANSIM Tables, Downloaded on July 22, 2015
2014 Population used by Statistics Canada = 551,751

(Statistics Canada Crime Severity Index)



Source: Statistics Canada CANSIM Tables, Downloaded on July 22, 2015

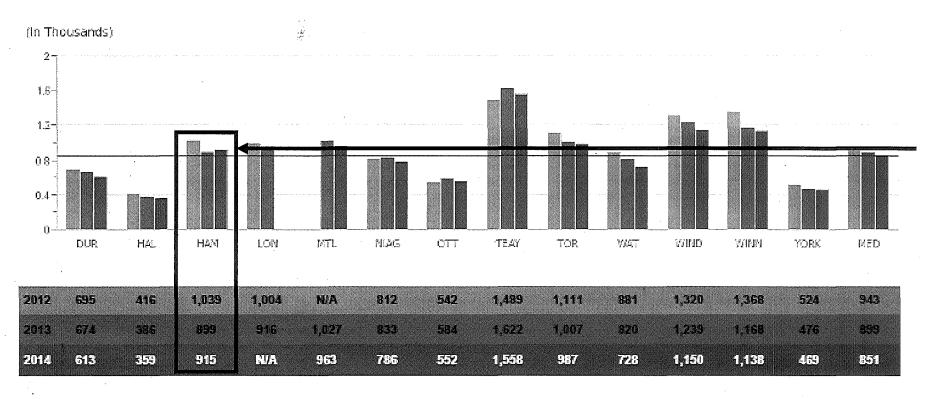
(OMBITotal Crime Rate)



Source: PLCE120 (Community Impact), 2014 OMBI Performance Measurement Report, p.



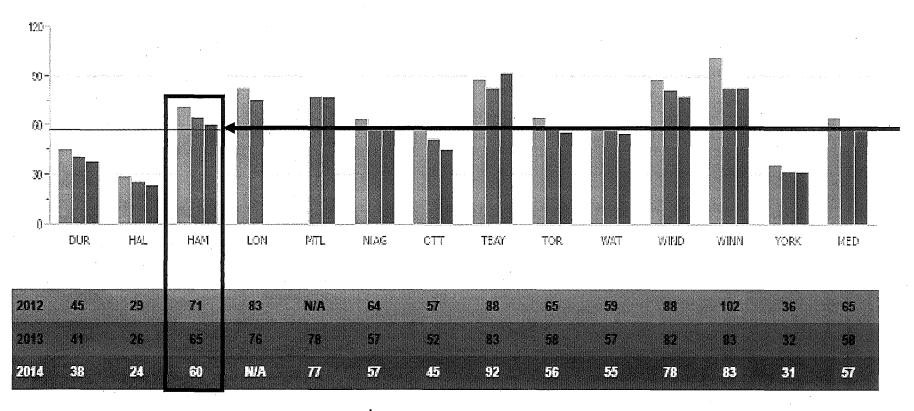
(OMBI Violent Crime Rate)



Source: PLCE105 (Community Impact), 2014 OMBI Performance Measurement Report, p.



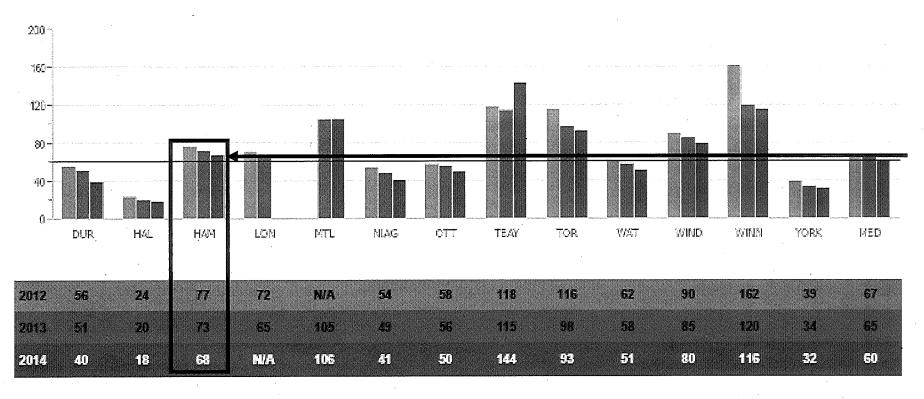
(OMBI Total Crime Severity Index)



Source: PLCE180 (Community Impact), 2014 OMBI Performance Measurement Report, p.



(OMBI Violent Crime Severity Index)



Source: PLCE105 (Community Impact), 2014 OMBI Performance Measurement Report, p.



# MAJOR CASES SOLVED

- **❖Tim Bosma Homicide**
- **❖Brandon Musgrave Homicide**
- Hindu Samaj Temple Arson
- **❖Staples Conviction 16 years**





# INCREASED SERVICE

**DEMANDS** 

	2007	2008	2009	2010	2011	2012	2013	2014	2015*
Child Pornography	27	32	19	21	19	38	50	49	28
Death Investigations	620	623	658	694	669	715	707	696	380
Suicide	43	41	58	39	42	41	53	46	21
PIC to Hospital	1,324	1,574	1 <b>,7</b> 08	1,997	2,165	2,160	2,218	2,404	1,101
Impaired Operations	424	582	565	542	584	603	580	559	257
CDSA (Poss.& PFTP)	1,268	1,488	1,428	1,886	1,846	2,057	1,965	1 <b>,</b> 957	877
Fraud	1,402	1,469	1,418	1,292	1,294	1,654	1,541	1,589	1,004
Disputes / Disturbances	<i>7,</i> 590	8,705	9,403	8,172	10,719	10,345	10,100	9,879	4,606

Source:

Niche Occurrence Stats (All Violations), HPS Internal Codes –Local Codes & Occurrence Stats (All Violations), All Codes, downloaded on August 14, 2015.

2015\* numbers include January 1 to June 30 incidents.



## **INCREASED REPORTING**

- Domestic Violence Reporting
  - ▶ Increased 83.9% from 3,534 in 2009 to 6,499 in 2014
- **Sexual Assault Reporting** 
  - ▶ Increased 36.3% from 300 in 2009 to 409 in 2014
- Sexual Offences Against Children
  - ▶ Increased 72.4% from 29 in 2010 to 50 in 2014\_

**Historical Reporting** 

**Accessible Reporting** 

**Mandated Victim Notifications** 



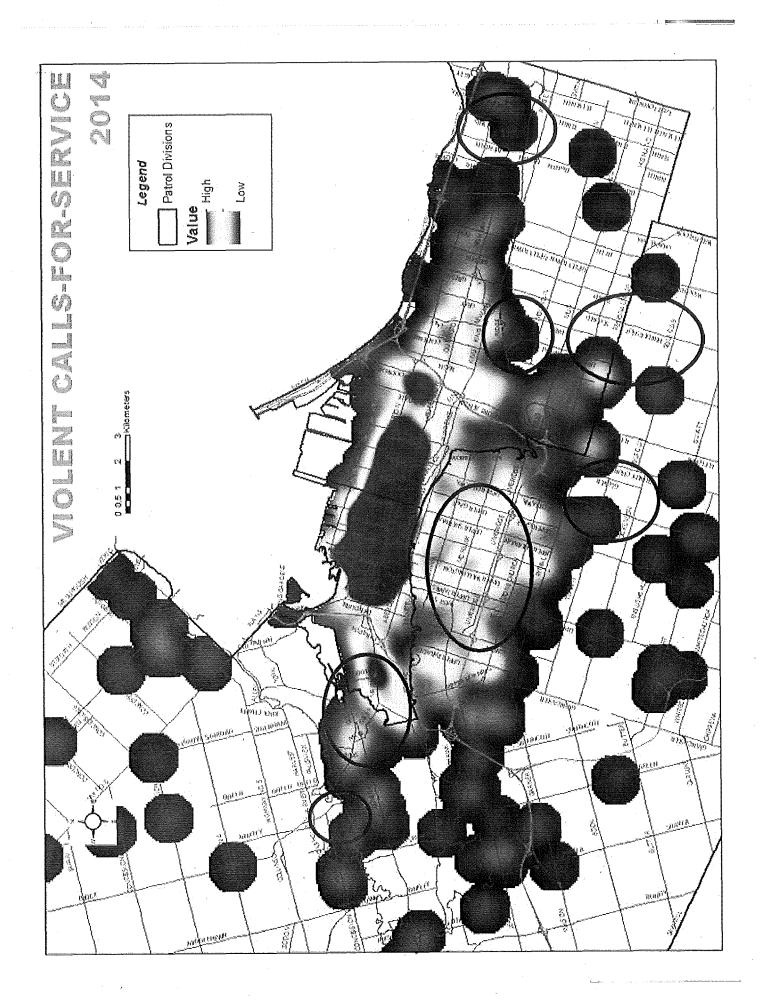
## INCREASED ENFORCEMENT

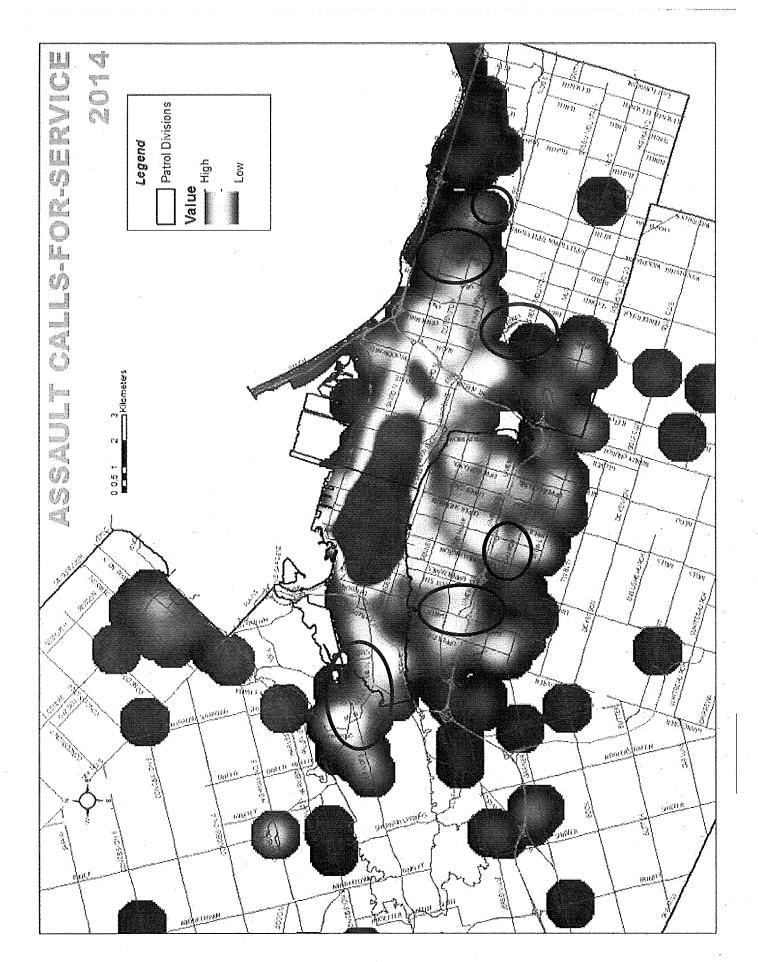
## ❖Through divisional POP projects, ITFs and JFOs, between 2013 and 2014:

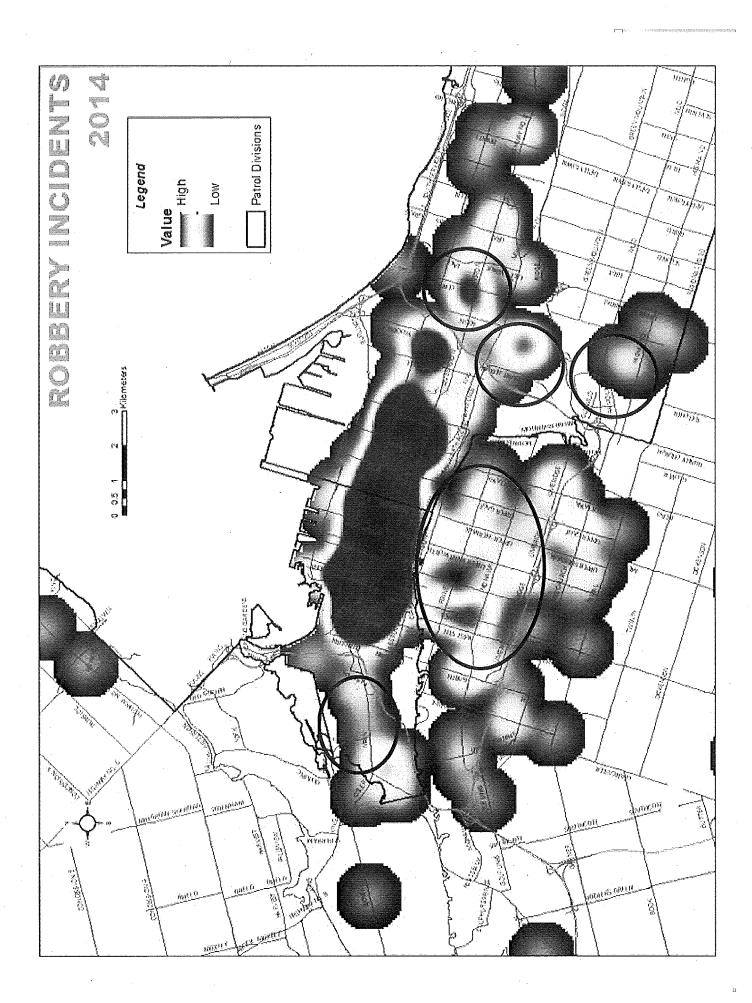
- ▶ Increased number of Drug Sweeps
- ▶ Increased number of STOP target compliance checks, school visits and presentations to deter youth crime
- ▶ Increased number of RIDE stops
- ▶ Increased Impaired Driving charges
- ▶ Increased Hazardous & non-hazardous PONs











# EVIDENCE-BASED DEPLOYMENT RESULTS

- ❖Through collaboration with LINH and St. Joseph's Healthcare, between 2013 and 2015:
  - ► Mobile Crisis Rapid Response Team established
  - ► Mental Health Apprehension Rate
    - ▶ Reduced from 70% to 20%
    - ► Target 250 / year, 624 in 11 months
    - ► April 2015 4 months 1117 PIC
    - ▶ Diverted over 900
    - ▶ >50 youth <18 to McMaster Children's Hospital





## **INCREASED VISIBILITY**


#### **\*LAW ENFORCEMENT CONTACTS INCLUDE:**

► Traffic Stops

▶ Provincial Offence Notices

▶ Warnings

- Witnesses
- ▶ Calls for Service
- ▶ Collisions
- ▶ Reporting Crime
- ▶ Observers
- ▶ Victims
- ▶ Consensual Encounters
- Community Events
- ▶ Arrests





## HPS 2016 BUDGET REQUEST

2016 Operation Budget: \$153,250,066 2.79%

**PSB** Considerations:

Body Worn Camera's \$1.325 M 0.89% 3.68%

Expressway Enforcement (6) \$830,576 0.56% 3.35% 4.24%

**\* 2015** 

\$149,091,955

**\* 2016** 

\$153,250,066

Funding Increase

\$4,158,111

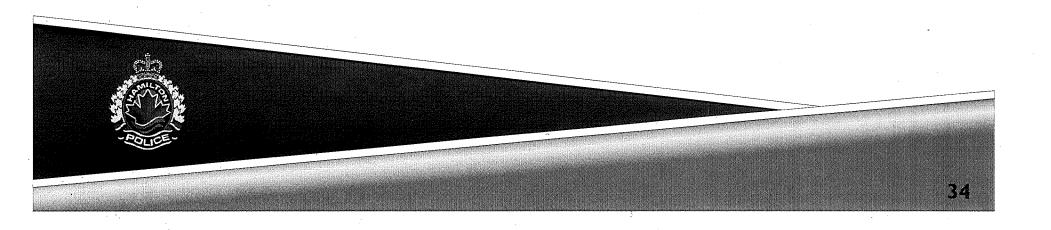
2.79%



- HPS Discretionary Budget
- Increase

\$467,602

0.31%



\* HPS Discretionary Spending

❖ Net

\$467,602

0.31%

HPS Operating Costs

Increase

\$235,557


0.15%

City Cost Allocations

❖ Increase


\$236,830

0.16%



❖ Assessment Growth = 1%

1.79%



The Hamilton Police Service recommends that:

The Police Services Board approve the 2016 Operating Budget Request of 2.79 %

